Mechanical properties of adhesive joints made with pressuresensitive adhesives

Anna Rudawska^{1,*} - Magd Abdel Wahab^{2,3}

¹Lublin University of Technology, Faculty of Mechanical Engineering, Poland ²Institute of Research and Development, Duy Tan University, 03 Quang Trung, Da Nang 550000, Vietnam ³Ghent University, Faculty of Engineering and Architecture, Belgium

The aim of the paper is to determine the mechanical properties of the adhesive joints made with acrylic pressure-sensitive adhesives. Two types of double-sided acrylic pressure-sensitive adhesive tapes are used in the tests. Three construction materials are used to prepare the adhesive joints: structural steel sheet (C45), aluminium alloy sheet (EN-AW 5754) and titanium sheet (Grade 2). Strength tests of adhesive joints made with the pressure-sensitive adhesive tapes are carried out both after conditioning time at room temperature (23°C) and subjected to thermal shocks (500 cycles: $+60^{\circ}C/-40^{\circ}C$). Strength tests are carried out based on the DIN EN 1465 standard on the testing machine Zwick/Roell Z150. The main conclusion from the tests carried out was the positive effect of thermal shocks on the mechanical strength of joints bonded with pressure-sensitive adhesive tape.

Keywords: adhesive joint, pressure-sensitive adhesive, mechanical properties, thermal shocks

Highlights:

- In the investigated range of the thermal shocks, the post-conditioning does not appear to trigger the deterioration of the mechanical properties of the adhesive joints bonded with the pressure-sensitive adhesive tapes.
- The increase in the adhesive joints' strength is also associated with the type of adherend.
- There is a positive correlation between the thermal shocks and the mechanical strength of adhesive joint bonded with the pressure-sensitive adhesive tapes.
- The pressure-sensitive adhesive tapes exhibit a good capacity for bonding of the considered adherends under the considered conditions.

0 INTRODUCTION

Assembly joints can be made using a variety of joining methods, including bonding [1-3]. One type of adhesive material used in assembly processes is pressure-sensitive adhesive. The pressure-sensitive adhesive tape is an alternative to conventional mechanical joining methods, including screws, rivets, dowels and other fasteners. In addition to bonding, i.e. their primary function, adhesive tapes are also used for sealing purposes, by protecting bonded components against the penetration by an external medium [1,4,5]. Manufacturers of industrial pressure-sensitive adhesive tapes will sometimes develop their products tailored to specific assembly and industry needs [6-8].

The term "pressure-sensitive" describes adhesives that are aggressively and permanently tacky in the dry form at room temperature and firmly adhere to a variety adherends surfaces upon mere contact, without the need of more than hand pressure [9]. Pressure-sensitive adhesives consist mainly of tacky polymeric materials that adhere to adherends surface upon applying a contact pressure [9-11]. The pressure sensitive adhesives require a balance of cohesive strength and viscoelastic properties. Pressure-sensitive adhesives can be easily detached from the adherend surface and may be reusable [12]. An essential property of pressure-sensitive adhesive tapes is their tack performance, which relates the adhesive force generated by a small short-term pressure on the tapes [12]. One of the important features of pressure-sensitive adhesive tapes is also their flexibility (even exceptional flexibility), which allows for relative component movement in the assembly related to the thermal expansion of adherends [4,5,13,14].

^{*}Corr. Author's Address: Lublin University of Technology, Nadbystrzycka 38D, Lublin, Poland, a.rudawska@pollub.pl

Various issues of mechanical properties related to pressure-sensitive adhesives are presented in many works [7,11,12, 15-17]. Czech and Milker [7] underlined that pressure-sensitive adhesives (PSA) presented a novel generation of self-adhesives with a large number at excellent properties. In this work several groups of pressure-sensitive adhesives were described. Foster and al. [15] defined bonding principles for development of commercial water-bone pressuresensitive adhesive. Zosel [17] presented that the correlations between shear resistance and the mechanical properties of pressure sensitive adhesives. Also, issues related to the rheological properties of pressure-sensitive adhesive on the mechanical behaviour were discussed, among others in the works [10,16,18-20]. Dynamic mechanical properties of pressure-sensitive adhesives were presented by Chu [10]. Marin and Derail [20] investigated the relationship between rheological and peeling properties for hot-melt pressure-sensitive adhesives based on homopolymers or copolymers blended with tackifier resins. Sun at al. [21] indicated that the mechanical properties of pressure-sensitive adhesives are usually described by tack, shear resistance and peel strength. Sosson et al. [22] investigated the shear failure mechanisms of pressure-sensitive adhesive. The effect of tackifier on the adhesive properties of pressuresensitive adhesives tape was investigated by Sasaki et al. [23].

The article characterizes adhesive joints formed using industrial pressure-sensitive adhesive tapes that were subjected to temperature shock testing. The major finding emerging from the tests was the positive effect of thermal shocks on the mechanical strength of pressure-sensitive adhesive tape bonded joints.

1 METHODS AND EXPERIMENTAL 1.1 Adherends and pressure-sensitive adhesives

The substrates bonded using the tested adhesive tapes were: C45 steel sheets (PN/EN 10083-2), EN-AW 5754 aluminium alloy sheets (PN-EN 573-3) and Grade 2 titanium sheets (according to American standard ASTM F67:2000-Ti Grade 2). The thickness of the adherends was 1±0.02 mm.

Two pressure-sensitive adhesives in the form of double-sided tapes were subjected to testing: the 3M VHB double-sided tape (3M company, VHB brand, No. 4947F, 3M Deutschland GmbH) and the 3M Scotch® double-sided pressure-sensitive adhesive tape (3M company, Scotch® Brand, 3M Deutschland GmbH). Table 1 lists characteristics of the 3M VHB tape. The presented characteristics of the tape have been prepared based on the information provided on the manufacturer's websites [24-26].

 Table 1. Characteristics of 3M VHB pressure-sensitive

 adhesive tape

adhesive tape
Details/value
Double-sided adhesive tape
Multi-purpose acrylic
Acrylic foam
720 kg/m ³
PE film

Maximum and minimum operating temperatures are respectively: +90°C and -40°C. Short- and long-term temperature resistance are respectively: 149°C and 93°C.

Selected properties of the 3M Scotch® double-sided pressure-sensitive adhesive tape are shown in Table 2. Maximum and minimum operating temperatures are respectively: +93°C and -35°C.

 Table 2. Characteristics of 3M Scotch® pressuresensitive adhesive tape

Properties	Details/value			
Adhesive tape specification	Double-sided adhesive tape			
Adhesive type	Modified acrylic			
Liner	PET			

1.2 Adhesive joints and adhesives samples

Two research objects were used in the study: single-lap adhesive joints of three construction materials, i.e. structural steel sheet (C45), aluminium alloy sheet (EN-AW 5754) and titanium sheet (Grade 2), joined with pressure-sensitive adhesives, and a pressure-sensitive adhesive in the form of rectangular samples.

The single-lap adhesive joints (Fig. 1) have the following dimensions: sheet width (ws) 20 ± 0.12 mm, sheet length (Ls) 100 ± 0.32 mm, overlap length after curing process (lad) 20 ± 0.58 mm, sheet thickness $g = 1.0\pm0.02$ mm, adhesive tape thickness (tad): 3M VHB pressure-

sensitive adhesive tape -1.1 mm, 3M Scotch \mathbb{B} -1.9 mm.

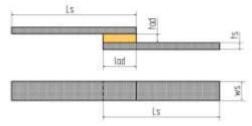


Fig. 1. The parametric scheme of single- lap adhesive joints

For each type of adherends and pressuresensitive adhesives, 8 adhesive joints were made. A total of 96 adhesive joint samples were subjected to strength tests (3 types of adherends \times 2 types of pressure-sensitive adhesives, tapes \times 2 variants of testing conditions \times 8 samples).

The dimensions of rectangular samples of pressure-sensitive adhesives are: 100×20 mm. For each pressure-sensitive adhesive variant, 6 adhesive samples were made.

1.3 Bonding technology

The adhesive joints were prepared in several steps: adherend surface preparation, cutting off the pressure-sensitive adhesive tape, applying the adhesive onto adherends surfaces, and curing.

1.3.1 Surface treatment and applying the adhesive

The surface treatment of adherends prior to bonding consisted in degreasing with acetone. Specifically, the degreasing agent was applied in 3 repetitions onto the surfaces: after the first two applications it was wiped off with dust-free swabs and after the third application, the samples were allowed to dry for approx. 2 minutes. The surface treatment procedure was performed at $26\pm1^{\circ}$ C and humidity $40\pm1\%$.

The pressure-sensitive adhesive tape was cut with scissors to the required overlap length of 20 mm. Next, it was applied onto one of the adherend surface and pressed appropriately once the adherend and the adhesive tape were in line. Given that the bond strength is relative to the condition and the size of the contact surface (according to theoretical mechanics) it was essential that an even amount of pressure was applied. So as to ensure better contact between the tape and the bonded surface, and thus to increase the strength of the fixture, the proper pressure was applied with a hand roller.

1.3.2 Curing

Once the joint was assembled, it was subjected to curing, according to the following the procedure:

- 2-hour subjecting under a load of 0.20 MPa, at a temperature of 26±1°C and humidity of 41±1%,
- hold at a temperature of 150±1°C for 10 minutes (Fig. 2),
- cooling at 26±1°C for 1 hour.

During curing, the joints were heat-treated at elevated temperature to accelerate and improve the deposition of the tape adhesive in the irregularities of the adherends. The curing was carried out in a climatic chamber SH-661 (Klimatest, Poland).

The bonded joints were subsequently conditioned at $23\pm1^{\circ}$ C and relative humidity of $28\pm1\%$ for 24 hours, upon which time their quality was verified in visual inspection. Finally, the specimens were divided into two test batches that differed in terms of the thermal post-treatment.

1.3.3 Thermal post-conditioning

Prior to failure strength tests, the specimens from the first test group (RT) conditioning in room temperature, whereas in the second variant (TS) – the specimens were additionally subjecting using thermal shocks, carried out using a thermal shock chamber STE 11 (ESPEC, Klimatest, Poland). The test groups are described in Table 3 and Table 4.

 Table 3. Description of test groups

Test group	RT	TS
Test group variant	(without	(with thermal
varialit	thermal shocks)	shocks)
Conditions	Temperature:	500 cycles
	23±1°C	1 cycle:
	RH: 28±1%	+60°C/15 min.
	Time: 24 h	and -40°C/15
		min.

Table 4. Description of test adhesive	joints
---------------------------------------	--------

Adherend (designation)	Adhesive tape 3M	Test group	Designation of adhesive
			joints
Steel	VHB	RT	S/VHB/RT

^{*}Corr. Author's Address: Lublin University of Technology, Nadbystrzycka 38D, Lublin, Poland, a.rudawska@pollub.pl

(S)	Scotch®		S/S/RT
	VHB	TS	S/VHB/TS
	Scotch®	_	S/S/TS
Aluminium	VHB	RT	Al/VHB/RT
alloy	Scotch®	_	Al/S/RT
(Al)	VHB	TS	Al/VHB/TS
	Scotch®	_	Al/S/TS
Titanium	VHB	RT	Ti/VHB/RT
(Ti)	Scotch®	_	Ti/S/RT

1.4 Strength test

The shear strength tests of adhesive joints were conducted according to the DIN EN 1465 standard test temperature $23\pm1^{\circ}$ C and during the test speed 50 mm/min, using Zwick/Roell Z2.5 testing machine (Zwick/Roell GmbH&Co. KG, Ulm, Germany).

The elongation strength tests pressuresensitive adhesive samples were performed at test temperature $23\pm1^{\circ}$ C and during the test speed, according to DIN EN ISO 527-1 standard, using Zwick/Roell Z2.5 testing machine (Zwick/Roell GmbH&Co. KG, Ulm, Germany).

2 RESULTS

2.1 Mechanical properties of adhesive joints - RT variant: conditioning in room temperature

The figures Fig. 2 and Fig. 3 compare the results from shear strength tests of steel sheet, aluminium alloy sheet and titanium sheet adhesive joints bonded using two pressure-sensitive adhesive tape. Specifically, Fig. 2 reports on the strength performance of these joints and Fig. 3 compares the elongation at break of joints under testing conditions. The designations in the charts in Fig. 2 and Fig. 3 have been adopted in accordance with the designations presented in Table 5.

From the data presented in Fig. 2 it emerges that adhesive joints bonded with the acrylic adhesive tape tended to develop higher strength, regardless of the adherends. With respect to the material of adherends, aluminium alloy was shown to develop the highest shear strength of all the joints, both when bonded with the 3M VHB (0.38 MPa) and the 3M Scotch® (0.28 MPa) pressure-sensitive adhesive tapes. For these types of joints, the difference in the shear strength amounted to approx. 27%. The lowest shear strength was recorded for the adhesive joints of titanium sheets. This applies to both types of pressure-sensitive adhesive tapes: 3M VHB (0.35 MPa) and 3M Scotch® (0.15 MPa). The shear strength of titanium adhesive joints joined with 3M Scotch® pressure-sensitive adhesive tape corresponded to approx. 40% of the shear strength of adhesive joints made with 3M VHB pressure-sensitive adhesive tape.

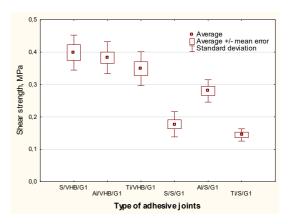


Fig. 2 Shear strength of tested adhesive joints - RT variant

A meaningful difference in shear strength was also observed in the case of steel sheet joints. The strength of joints made with the 3M VHB pressure-sensitive adhesive tape is 0.35 MPa, and with the use of 3M Scotch® pressure-sensitive adhesive tape - 0.18 MPa, which corresponds to almost 50% of the difference between the strength of the compared adhesive joints. In general, in all material cases, greater strength was observed when using 3M VHB pressure-sensitive adhesive tape.

As indicated in the previous paragraph, significantly greater differences in the strength values were observed in the joints bonded with 3M Scotch® pressure-sensitive adhesive tape (nearly 50%), which can be interpreted as the effect of this type of tape sensitivity to the type of adherend used in the bonding processes. Similar dependencies result from the analysis of the elongation of adhesive joints (Fig. 3).

Strojniški vestnik - Journal of Mechanical Engineering vol(yyyy)no, p-p © 2015 Journal of Mechanical Engineering. All rights reserved. DOI code

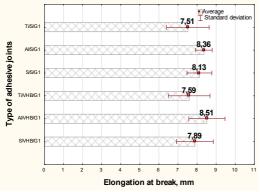


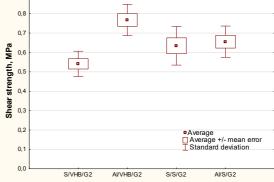
Fig. 3. Elongation at break of tested adhesive joint – RT variant

Considering the elongation values (Fig. 3), it can be seen that there are no statistical differences of elongation between the different tapes (3M VHB and 3M Scotch® pressuresensitive adhesive tapes) for the same material due to the relatively high standard deviations. Considering all variants of the samples of adhesive joints depending on the base material, it can be seen that the highest elongation was obtained in aluminium alloys adhesive joints, and the lowest in titanium adhesive joints. Moreover, for the pressure-sensitive adhesive tapes used, the difference between the highest and lowest average elongation is the similar and amounts to approximately 10%'; however, it has also been shown that the type of adherends affects the properties of the joints - including the elongation - in strength tests.

2.2 Mechanical properties of adhesive joints - RT variant: conditioning in room temperature

The results obtained from the shear strength tests conducted on adhesive joints of steel and aluminium alloy sheet substrates that were bonded with the two types of pressuresensitive adhesive tapes are reported in Fig. 4 and Fig. 5.

Several observations emerge from the comparative analysis of the performance (shear strength and elongation at break) of pressuresensitive adhesive tape joints subjected to 500 thermal shock cycles (Fig. 4 and Fig. 5):



Original Scientific Paper

0,9

Type of adhesive joints

Fig. 4. Shear strength of tested adhesive joints - TS variant

- the strength parameters of adhesive joints of aluminium alloy determined in tests were higher compared to the steel adhesive joints, which applies to both types of pressure-sensitive adhesive tapes,
- the aluminium alloy adhesive joints bonded with the 3M VHB pressure-sensitive adhesive tape were stronger than the steel adhesive joints by 27% on average,
- the difference in joint strength was less significant in the case of the 3M Scotch® pressure-sensitive adhesive tape, it amounted to 3% on average,
- comparing the elongation of specimens bonded using the 3M VHB pressure-sensitive adhesive tape, the difference between the adherends was equal to 4%, while for the 3M Scotch® pressure-sensitive adhesive tape was 11% on average.

The bonded joints of titanium sheets exhibited the lowest strength, regardless of the type of adhesive type used in and were therefore excluded from thermal shock testing.

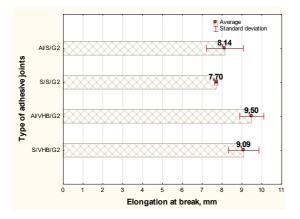


Fig. 5. Elongation at break of tested adhesive joint – TS variant

2.3 Mechanical properties of adhesives

The results of strength parameters pressuresensitive adhesive tapes shown that the average value of the tensile strength of the 3M VHB pressure-sensitive adhesive tape was 0.43 ± 0.03 MPa, whereas the average value of the tensile strength of 3M Scotch® pressure-sensitive adhesive tape was 0.34 ± 0.06 MPa. The modulus of the 3M VHB pressure-sensitive adhesive tape was 1.30 ± 0.12 and the modulus of the 3M Scotch® pressure-sensitive adhesive tape was 0.23 ± 0.09 .

It can be seen that 3M VHB pressuresensitive adhesive tape is characterized by a 20% higher value of tensile strength than Scotch pressure-sensitive adhesive tape. In the case of the tensile modulus, it was observed that the 3M Scotch® pressure-sensitive adhesive tapes has almost 5 times lower value compared to the VHB pressure-sensitive adhesive tape. Elongation at break was at a similar level and no significant differences were observed, i.e. for the 3M VHB pressure-sensitive adhesive tape was $720 \pm 43\%$, and for the 3M Scotch® pressure-sensitive adhesive tape it was $733 \pm 30\%$

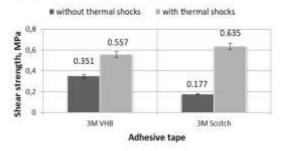
3 DISCUSSION

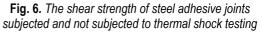
The comparison of results of shear strength of adhesive joints curing and conditioning in room temperature (RT) and additionally subjected to thermal shocks (TS) was presented in Figs. 6 and 7.

On the basis of the results presented in Fig. 6, it can be seen that the strength of steel adhesive joints that were subjected to thermal shocks is

higher than those of joints that were conditioned at ambient temperature. However, the extent to which the presence of thermal shocks contributes to improving the strength properties of steel adhesive joints depends on the type of pressuresensitive adhesive tape in use. The adhesive joints bonded with the 3M VHB pressure-sensitive adhesive tape were observed to develop strength higher by 37% when thermal shock treatment was applied. The difference was even higher in adhesive joints bonded with the 3M Scotch® pressure-sensitive adhesive tape, in which case the increase in the strength of adhesive joints exceeded 80%.



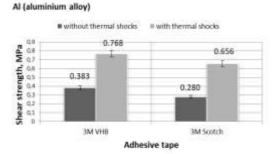


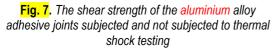


Considering the correlation between the type of adherend of adhesive joints after thermal shock and the type of pressure-sensitive adhesive tapes, it was observed that the steel adhesive joints prepared with the 3M Scotch® pressure-sensitive adhesive tape showed a 15% higher strength than the steel adherends bonded with the 3M VHB pressure-sensitive adhesive tape, respectively, 0.63 MPa and 0.54 MPa. In the adhesive joints not subjected to thermal shocks, the opposite mechanism occurred: steel adhesive joints bonded with the 3M VHB pressure-sensitive adhesive tape were capable of resisting higher loads than the 3M Scotch® pressure-sensitive adhesive tapebonded joints. Also, the difference was far more significant, reaching close to 50%. What may be then inferred from the observation is that thermal shocks contribute to a certain "levelling-off" of the strength properties of pressure-sensitive adhesive tapes, and thus exhibit a positive effect on the strength of adhesive joints.

Considering the shear strength of adhesive joints of aluminium alloy sheets not subjected to and subjected to thermal shock, significant Original Scientific Paper

differences in the results of this strength parameter were observed (Fig. 7). Adhesive joints subjected to thermal shocks were characterized by higher shear strength of their joints and this difference is more than twofold.





After thermal shock, the adhesive joints of aluminium alloy sheets joined with 3M VHB pressure-sensitive adhesive tape (0.77 MPa) are almost 15% more durable than joints made with 3M Scotch® pressure-sensitive adhesive tape (0.66 MPa). As in the case of bonding steel sheets, there is a clear discrepancy between the strength of adhesive joints prepared with 3M VHB and 3M Scotch® pressure-sensitive adhesive tapes not subjected to thermal shocks - it amounted to approx. 27%. It can therefore be assumed that the heat causes the pressuresensitive adhesive to cross-link further, as a result of which the properties of the adhesive joints become similar. Nevertheless, other factors were likely to have contributed to this, such as their specific material properties

Thermal shocks are widely known to be among the factors degrading polymer materials, including adhesives. According to the definition of the term, degradation is a process of structural modification that may result from physical or chemical changes occurring within the polymer under the long-term impact of various external factors [4,5]. Okba et al. [5] presented that the decrease of residual compressive and tensile strengths, depends on the type of polymer adhesive, level of elevated temperature, type of applied stress and to a lesser effect on exposure time. The residual bond strength was reduced and the mode of failure changed due to the high temperature, prolonged exposure time, type of polymer adhesive and the increase in the surface area of bond. Gilbert et al. [19] investigated the effect of the rheological properties of industrial hot-melt and pressure-sensitive adhesives on the peel behaviour at various temperatures. In the conducted tests, it was noticed that the failure was cohesive with regard to the adhesive layer, and the cracks appeared at the beginning of the adhesive joint overlap. However, as it could be inferred from the results reported here, in certain cases in the first phase of degradation, the properties of an exposed material may actually improve, particularly its mechanical strength. This is a result of additional crosslinking of the material structure that is induced by e.g. heat. It is only at a later stage (over a prolonged effect of degradation factors) that other processes begin to contribute, excessive crosslinking or e.g. molecular weight reduction, initiating the deterioration of such material properties as strength or elongation, as underlined by Benedek and Feldstein [14] and also Chang [8].

The information from the preceding paragraph and the results from the strength and elongation tests seem to suggest that in the reported cases the mechanical strength of adhesive joints bonded with specific pressuresensitive adhesive tapes was increased by subjecting the specimens to 500 thermal shock cycles, carried out at + 60°C and -40°C. It ought to be noted that the applied temperatures did not exceed the values recommended by the manufacturer regarding their maximum (+90°C -VHB pressure-sensitive adhesive tape and +93°C - 3M Scotch[®] pressure-sensitive adhesive tape) or minimum operating temperatures (-40°C -VHB pressure-sensitive adhesive tape and -35°C - 3M Scotch[®] pressure-sensitive adhesive tape, although in the last pressure-sensitive adhesive tape the minimum temperature was slightly exceeded). It is probable that a greater number of cycles, *i.e.* an increased duration of thermal shocks, could lead to a reduction in the strength of the joints under consideration due to, for instance, excessive crosslinking of the adhesive or molecular weight reduction.

The results of elongation of the adhesive joint specimens bonded with the pressuresensitive adhesive tapes under investigation that were or were not subjected to thermal shocks are

^{*}Corr. Author's Address: Lublin University of Technology, Nadbystrzycka 38D, Lublin, Poland, a.rudawska@pollub.pl

presented in Fig. 8 (steel adhesive joints) and in Fig. 9 (aluminium alloy adhesive joints).

Several observations can be drawn from the elongation tests carried out on the steel adhesive joints subjected and not subjected to thermal shocks (Fig. 8):

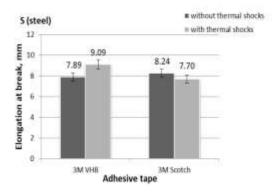


Fig. 8. Elongation at break of steel adhesive joints with and without thermal shock.

- thermal shocking improved the elongation at break of adhesive joints bonded with the 3M VHB pressure-sensitive adhesive tape (9.09 mm). The difference between the elongation at break of adhesive joints prior to an after thermal shocks is 13%;
- adhesive joints bonded with the 3M Scotch® pressure-sensitive adhesive tape did not respond positively to thermal shocks: slightly better elongation properties were exhibited by the non-post treated joints (8.24 mm versus 7.70 mm), and this difference was approx. 6%;
- following the series of thermal shocks, adhesive joints bonded with the 3M VHS pressuresensitive adhesive tape showed a 15% higher elongation at break value than the 3M Scotch® pressure-sensitive adhesive tape-bonded specimens.




Fig. 9. Elongation at break of the aluminium alloy adhesive joints with and without thermal shock

Considering the results from the elongation tests presented in Fig. 9, it can be seen that:

- with respect to the type of pressure-sensitive adhesive tape bonding the aluminium alloy adherends, higher elongation at break was obtained after subjecting the adhesive joints specimens to a specific cycle of thermal shocks;
- after thermal shocks, adhesive joints bonded with the 3M VHS pressure-sensitive adhesive tape showed higher elongation at break value (by about 10%) compared with the 3M Scotch® tape – similarly to the steel sheet joints;
- the difference in the elongation at break of the adhesive joints of the aluminium alloy adherends bonded with the 3M VHB pressure-sensitive adhesive tape subjected and not subjected to thermal shocks is 10%, while in the same adherends adhesive joints joined with the 3M Scotch® pressure-sensitive adhesive tape, the difference is negligible approx. 2%.

The results above (Fig. 8 and Fig. 9) confirm that, with the exception of a single case, the applied number and type of thermal shock cycles increase the elongation at break of adhesive joints prepared with the tested pressure-sensitive adhesive tapes.

Sun et al. [21] underlined that the adhesion pressure-sensitive properties of adhesives strongly depend on surface roughness, tackifier compatibility, monomers, crosslinking degree and others. On the basis on the obtained results it can be noticed that the type of adherends play important role in the mechanical properties of adhesive joints prepared by pressure-sensitive adhesives. By bonding thicker (stiffer) elements, greater strength of the joints is obtained, but lower maximum stress of the joined materials under failure load. This was also confirmed in the work of Sun at al. [21], as well as in the work of Peykova at al. [27], who also indicated that different surface also affects the cavity growth mechanisms.

According to Dimas et al. [27], several factors determine the mechanical properties of pressure-sensitive adhesive, e.g. the type of adhesive. Although both acrylate-based pressure-sensitive adhesives were used in the study, the

type of acrylic was probably different (the information is very general from the manufacturer on this subject), the thickness and the different base were different. That is, the factors mentioned by Dimas et al. [28] could have influenced the noticeable differences in the strength of the adhesive joints of the materials joined with the use of both tapes. According to Chu [10] the performance of pressure-sensitive adhesives (PSA) is related to the viscoelastic response of the bulk adhesives as well as to the surface energies of the adhesives and adherend. Differences in the strength of adhesive joints made with two different pressure-sensitive adhesives (Fig. 2) can probably be explained by the different structure of the adhesive layer and its thickness. The results presented by Poh and Kwo [29] highlighted the importance of the thickness of the adhesive layer on the adhesive substrate. They presented that, generally, peel and shear strength increase with coating thickness. The type of materials forming the pressure-sensitive adhesive is an equally important factor, which was emphasized in the works of, among others, Rodrigez at al. [18], Chang [8], and Marin and Derail [20].

4 CONCLUSIONS

The experimental data suggest that in the investigated range of thermal shocks (the number of cycles, temperature and duration of positive and negative temperatures), commonly regarded as a degradation factor, the post-conditioning does not appear to trigger the deterioration of the mechanical properties of adhesive joints bonded pressure-sensitive adhesive with tapes; nevertheless, the increase in strength is also associated with the type of adherend. There is a positive correlation between thermal shocks and the mechanical strength of adhesive joint bonded with pressure-sensitive adhesive tapes, which should be linked primarily with additional crosslinking of the adhesive material structure under exposure to heat, and the resulting increase in the mechanical strength of the adhesive joints. An implication of this is that pressure-sensitive adhesive tapes exhibit a good capacity for bonding of the considered adherends under the considered operating conditions.

5 REFERENCES

- Adams, R.D., Comyn, J., Wake. W.C. (1997). Structural Adhesive Joints in Engineering Book. Springer, United Kingdom.
- [2] Mojškerc, B., Kek, T., Grum, J. (2016). Pulse-echo ultrasonic testing of adhesively bonded joints in glass façades. *Strojniški vestnik - Journal of Mechanical Engineering*, v. 62, n.3, p. 147-153, DOI:10.5545/sv-jme.2015.2988.
- [3] Tušek, J., Klobčar, D. (2004). Current development trends for material joining in the automotive industry. *Strojniški vestnik - Journal of Mechanical Engineering*, v. 50, n.2, p. 94-103.
- [4] Blackburn, B.P., Tatar, J., Douglas, E.P., Hamilton, H.R. (2015). Effect of hydrothermal conditioning on epoxy adhesives used in FRP composites. *Construction and Building Materials*, vol. 96, 679-689, DOI:10.1016/j.conbuildmat.2015.08.056.
- [5] Okba, S.H., Nasr, E.-S.A., Helmy, A.I.I., Yousef, I.A.-I. (2017). Effect of thermal exposure on the mechanical properties of polymer adhesives. *Construction and Building Materials* vol. 135, 490-504, DOI:10.1016/j.conbuildmat.2016.12.067.
- [6] Abderrahmen, R, Gavory, C., Chaussy, D., Briançon, S., Fessi, H., Belgacem, M.N. (2011). Industrial pressure sensitive adhesives suitable for physicochemical microencapsulation. *International Journal of Adhesion and Adhesives*, vol. 31, p. 629-633, DOI:10.1016/j.ijadhadh.2011.06.003.
- [7] Czech, Z., Milker, R. (2005). Development trends in pressure-sensitive adhesive systems. *Materials Science Poland*, vol. 23, p. 1015-1022.
- [8] Chang, E.P. (1991). Viscoelastic windows of pressure-sensitive adhesives. *Journal of Adhesion*, vol. 4, 189-200. DOI:10.1080/00218469108026513.
- [9] Czech, Z. (2004). Development in the area of UVcrosslinkable solvent-based pressure-sensitive adhesive with excellent shrinkage resistance. *European Polymer Journal*, vol. 40, p. 2221-2227, DOI:10/1016/j.eurpolymj.2004.05.012.
- [10] Chu, S.G. (1991). Dynamic mechanical properties of pressure-sensitive adhesives. Lee, L.-H. (ed.), *Adhesive Bonding.* Springer Science+Business Media, New York, p. 97-138.
- [11] Creton, C. (2003). Pressure-sensitive adhesives: An introductory course. *MRS Bulletin*, vol. 28, p. 434-439. DOI:10.1557/mrs2003.124.
- [12] Takahashi, K., Shimizu, M., Inaba, K., Kishimoto, K., Inao, Y., Sugizaki, T. (2013) Tack performance of pressure-sensitive adhesive tapes under tensile loading. *International Journal of Adhesion and*

^{*}Corr. Author's Address: Lublin University of Technology, Nadbystrzycka 38D, Lublin, Poland, a.rudawska@pollub.pl

Adhesives, vol. 45, p. 90-97, DOI:10.1016/j.ijadhadh.2013.05.005.

- [13] Schneider, B., Beber, V.C., Schweer, J., Brede, M., Mayer, B. (2018). An experimental investigation of the fatigue damage behavior of adhesively bonded joints under the combined effect of variable amplitude stress and temperature variation. *International Journal of Adhesion and Adhesives*, vol. 83, 41-49, DOI:10.1016/j.ijadhadh.2018.02.011.
- [14] Benedek, I., Feldstein, M.M. (2009) Technology of pressure-sensitive adhesives and products. CRC Press Taylor & Francis Group, Boca Raton.
- [15] Foster, A.B., Lovell, P.A., Rabjohns, M.A. (2009). Control of adhesive properties through structured particle design of water-borne pressure-sensitive adhesives. *Polymer*, vol. 50, p. 1654-1670, DOI:10/1016/j.polymer.2009.01.054.
- [16] Kajtna, J., Alič, B., Krajnc, M., Šebenik, U. (2014). Influence of hydrogen Bond on rheological properties of solventless UV crosslinkable pressure sensitive acrylic adhesive prepolymers. *International Journal of Adhesion and Adhesives*, vol. 49,103-108, DOI :10.1016/j.ijadhadh.2013.12.016.
- [17] Zosel, A. (1994). Shear strength of pressure sensitive adhesives and its correlation to mechanical properties. *Journal of Adhesion*, vol. 44,1-16, DOI:10.1080/00218469408026613.
- [18] Rodriguez, I., Lim, Ch.T., Natarajan, S., Ho, A.Y.Y., Van, E.L., Elmouelhi, N., Low, H.Y., Vyakarnam, M., Cooper, K. (2013). Shear adhesion strength of gecko-inspired tapes on surfaces with variable roughness. *Journal of Adhesion*, vol. 89, 921-936, DOI:10.1080/00218464.2013.767198.
- [19] Gibert, F.X., Allal, A., Marin, G., Derail, C. (1999). Effect of the rheological properties of industrial hot-melt and pressure-sensitive adhesives on the peel behavior. Journal of Adhesion Science and Technology, vol. 13, 1029-1044, DOI:10.1163/156856199X00497.
- [20] Marin, G., Derail, C. (2006). Rheology and adherence of pressure-sensitive adhesives. *Journal of Adhesion*, vol. 82, 469-485, DOI:10.1080/00218460600713618.
- [21] Sun, S., Li, M., Liu, A. (2013). A review on mechanical properties of pressure sensitive adhesives. *International Journal of Adhesion and Adhesives*, vol. 41, 98-106, DOI:10.1016/j.ijadhadh.2012.10.011.

- [22] Sosson, F., Chateauminois, A., Creton, C. (2005). Investigation of shear failure mechanisms of pressure-sensitive adhesives. *Journal of Polymer Science B: Polymers Physics*, vol. 43, 3316-3330.
- [23] Sasaki, M., Fujita, K., Adachi, M., Fujii, S., Nakamura, Y., Urahama, Y. (2008). The effect of tackifier on phase structure and peel adhesion of a triblock copolymer pressure-sensitive adhesive. *International Journal of Adhesion and Adhesives*, vol. 28, 372-381, DOI :10.1016/j.ijadhadh.2007.11.002.
- [24] Pressure-sensitive adhesive tape, from <u>https://www.3m.co.uk/3M/en_GB/company-uk/3m-products/~/3M-VHB-tape-4947/</u>, accessed on 2021-03-08.
- [25] Pressure-sensitive adhesive tape, from <u>https://www.3mpolska.pl/3M/pl_PL/firma-pl/all-3m-products</u>, accessed on 2021-03-08.
- [26] Pressure-sensitive adhesive tape, from <u>https://www.conrad.com/p/3m-40021915-</u> <u>industrial-tape-scotch-grey-l-x-w-15-m-x-19-mm-15-m-547078</u>, accessed on 2021-03-08.
- [27] Peykova, Y., Lebedeva, O., Diethert, A., Müller-Buschbaum, P., Willenbacher, N. (2012). Adhesive properties of acrylate copolymers: effect of the nature of the substrate and copolymer functionality. *International Journal of Adhesion and Adhesives*, vol. 34, 107-116. DOI:10.1016/j.ijadhadh.2011.12.001.
- [28] Dimas, D.A., Dallas, P.P., Rekkas, D.M., Choulis, N.H. (2000). Effect of several factors on the mechanical properties of pressure-sensitive adhesives used in transdermal therapeutic systems. AAPS PharmSciTech vol.1, 80-87, DOI:10.1208/pt010216.
- [29] Poh, B.T., Kwo, H.K. (2007) Peel and shear strength of pressure-sensitive adhesives prepared from epoxidized natural rubber. *Journal of Applied Polymer* Science, vol. 105, 680-684, DOI :10.1002/app.26072.